

kfor kd bbh

MONDAY 11TH TO FRIDAY 15TH NOVEMBER

SECONDARY SCHOOL PACK

CHOOSE

RESPECT

#ANTIBULLYINGWEEK



ORGANISER





CONTENTS

Introduction (Page 2)

About this pack (Page 4)

Getting Ready for Anti-Bullying Week 2024 (Page 4)

Assembly plan (Page 6)

Lesson plan (Page 8)

Cross-curricular ideas (Page 14)

Other things you can do in Anti-Bullying Week 2024 (Page 17)



Anti-Bullying Week 2024 takes place from Monday 11th – Friday 15th November with the theme 'Choose Respect'. It is coordinated by the Anti-Bullying Alliance, which is based at leading children's charity the National Children's Bureau. This year we have worked with children and young people up and down England, Wales, and Northern Ireland to decide the theme.

This Anti-Bullying Week we urge adults and children alike to come together to have discussions about what it means to disagree respectfully, how to avoid resorting to bullying, and how we can all choose to lead by example. Join us in choosing respect!

ANTI-BULLYING WEEK 2024:

'CHOOSE RESPECT' CALL TO ACTION

From playgrounds to parliament, our homes to our phones, this Anti-Bullying Week let's 'Choose Respect' and bring an end to bullying which negatively impacts millions of young lives.



This year, we'll empower children and young people to not resort to bullying, even when we disagree and remind adults to lead by example, online and offline.

Imagine a world where respect and kindness thrives - it's not just a dream, it's in the choices we make. Join us this Anti-Bullying Week and commit to 'Choose Respect'. What will you choose?









ANTI-BULLYING WEEK 2024 SCHOOL STAFF AWARD

Each year we ask children and young people to send in their nominations for our School Staff Award, and we can't wait to see this year's entries!

This award celebrates the teachers and school staff that go above and beyond the call of duty to prevent and respond to bullying, and to raise awareness of bullying in their school community.

Closing date for entries is 5pm, Friday 18th
October 2024! You can find more information,
including how to apply, and the amazing
prizes that can be won, HERE.

18 October

School

Award

Staff

ANTI-BULLYING WEEK 2024 OFFICIAL MERCHANDISE

We have official Anti-Bullying Week 2024 available to buy on our website. New stock includes our collection of 'Choose Respect' fabric & silicone wristbands, stickers, 'United Against Bullying' pin badges as part of our new school packs, and Anti-Bullying Alliance t-shirts.

Get yours <u>HERE</u> while stocks last.







TUESDAY 12TH NOVEMBER

This year Odd Socks Day is taking place on the Tuesday of Anti-Bullying Week, to avoid a clash with Armistice Day. Odd Socks Day is a chance for schools to celebrate Anti-Bullying Week in a positive way by asking pupils and staff to wear odd socks to school. There is no pressure to wear the latest fashion or buy expensive costumes. All you need to do to take part is wear odd socks, it could not be simpler!

Odd Socks Day will take place on the second day of Anti Bullying Week, **Tuesday 12th November** to help raise awareness for Anti-Bullying Week.

It comes with a pack for schools, including posters and flyers, and a pack for the workplace, to help you get involved. Find them HERE.









#ANTIBULLYINGWEEK



0

ABOUT THIS PACK

The ideas in this pack are designed to help schools and other settings for children and young people to celebrate and take part in Anti-Bullying Week. This year our pack has been designed to suit secondary school settings right across the UK. Although it is mainly designed for classroom and assembly delivery for key stage 3 and 4, the pack can be easily adapted to deliver to smaller groups and online, as well as to different age groups where appropriate.

The pack contains an **assembly plan, lesson plan, and cross-curricular activity ideas** that are designed to encourage pupils to think critically about how we can 'Choose Respect' to address bullying both online and offline.



HELP US CONTINUE TO BRING YOU ANTI-BULLYING WEEK

We rely on fundraising to be able to continue to provide you with free Anti-Bullying Week school resources each year. We'd be grateful if you would consider donating or fundraising for the Anti-Bullying Alliance to ensure we can keep providing these resources.

You can donate directly to us via our <u>JustGiving page</u>.



• Or send us a cheque made payable to 'Anti-Bullying Alliance' and send to the National Children's Bureau, 23 Mentmore Terrace, London, E8 3PN. Please make sure you include your name and email address as we like to acknowledge all funds raised wherever possible.



 All donors that fundraise over
 £50 will receive a 'fundraising hero' certificate.





Text To Donate!

To donate £1, text ABA to 70201
To donate £3, text ABA to 70331
To donate £5, text ABA to 70970
To donate £10, text ABA to 70191





GETTING READY FOR ANTI-BULLYING WEEK 2024


CHOOSING RESPECT

As part of this year's Anti-Bullying Week campaign, we are urging everyone to think about how we can 'Choose Respect' instead of bullying, and how we can role model this behaviour. Before planning your activities, please think about what respect looks like, and how you can deliver this message to your pupils.



We know that the term 'respect' can mean different things to different people. When we talk about respect, we talk about showing that you value someone, including valuing their feelings, views, and opinions, even if they differ from yours. We also talk about accepting and understanding others, giving them the same consideration you would expect for yourself.

The focus isn't only on your pupils. During our consultations with schools and young people, we frequently heard about the importance of adults' role modeling respectful behaviour. With this in mind, we encourage you to lead by example, and to be clear with your pupils that even if we do not agree with or get along with someone, it doesn't mean that we should not choose to treat them with respect.







LET PUPILS LEAD!

This year's Anti-Bullying Week has a particular focus on choosing respect, and who better to explore and share this topic than young people themselves. Anti-Bullying Week is a great way to get pupils involved in planning for their own learning. Why not ask them to get involved in planning for parts of the week, with adult support?



There are lots of ways you can get pupils involved in Anti-Bullying Week:

- Allow a group of pupils to plan and deliver a school assembly or part of a lesson.
- Ask pupils what they think about bullying in their school community, ask if they
 think it happens, ask where it happens, ask what they'd like to see their school do
 to prevent and respond to it?
- Ask pupils what activities they'd like to see delivered during Anti-Bullying Week.
- Review the school's current Anti-Bullying Policy with pupil feedback, asking them what they think, if it's easy to understand and if they have any other suggestions.
- Pupils could plan a fundraising event such as Odd Socks Day, a bake sale or fun run.

BE MINDFUL

Whilst we try to make Anti-Bullying Week a celebratory event and a chance to raise awareness of bullying, for some pupils, particularly those that might be being bullied or those bullying, Anti-Bullying Week can be hard. Therefore, it's important to consider this during planning to ensure all lessons and activities are delivered sensitively.



As the adult delivering the session:

- Read through the contents of these resources, handouts, and videos to ensure they are suitable for your school e.g., do you need to consider if case studies need names changing? Or if they should be adapted for some of your pupils?
- Consider any pupils who are currently experiencing or witnessing bullying and identify how you will tackle this before delivering the session.
- Be aware of any changes in pupil behaviour during the session as this may highlight a bullying-related issue.
- Try to avoid pupils from disclosing personal information or specific incidents during the session but remind them an adult in school will be available to talk to them afterwards.

GUIDANCE AND CURRICULUM

The lesson plan, assembly plan, and cross-curricular activities within this pack could contribute to certain areas of the curriculum that pupils should know by the end of primary school. You can find relevant guidance and legislation, as well as curriculum mapping, in relation to bullying for schools in England and Northern Ireland HERE.



The Anti-Bullying Alliance has a suite of free CPD-certified anti-bullying courses for anyone that works with children and young people. **Find out more HERE.**

The Anti-Bullying Alliance's website is full of free tools & information. This includes resources exploring what bullying is, tools for preventing and responding to it, and guidance on where to find advice and support. **Find out more HERE.**

REMINDER

During the session, make sure pupils are taught:



- How to report bullying or anything they are worried about.
- That there are people who care and can help if they are struggling with a bullying-related issue.
- Where to find their school's Anti-Bullying Policy.







ASSEMBLY PLAN

DURATION



20 minutes



OBJECTIVES



The objective of this assembly is to introduce Anti-Bullying Week 2024's theme, 'Choose Respect', by defining bullying, exploring the meaning of respect, and discussing how to practice and promote respect in our school community.

MATERIALS AND PREPARATION

Please carefully review the Getting Ready for Anti-Bullying Week section of this pack and click the links below to download the relevant files:



- Anti-Bullying Week 2024: Secondary
 Assembly PowerPoint
- Choose Respect Secondary Film







© National Children's Bureau - Registered charity No. 258825. Registered in England and Wales No. 952717. Registered office: 23 Mentmore Terrace, London E8 3PN. A Company Limited by Guarantee.

INTRODUCE THE THEME (5 minutes)

Display Slides 1, 2 & 3

Say that it is Anti-Bullying Week this week and explain the theme of 'Choose Respect'. Show the Choose Respect Anti-Bullying Week film (slide 3).

Display Slide 4

Reminder of the definition of bullying. You can either use <u>ABA's definition</u> or insert your own.

Display Slide 5

Question is "How well do we, as a society, show respect to one another?"

Ask for feedback and suggestions

Can we all think about events that have happened over the last 12 months in the media when people have and haven't shown respect towards others. For example, people in the news, on YouTube, and on social media. Make sure you have positive and negative examples e.g. respect shown to other athletes in the Olympics and how debates take place at Prime Minister's Questions.

State that a culture of respect is vital to how people feel and how we want our school to be.

UNDERSTANDING RESPECT (5 minutes)

Display Slide 6

This slide has the definition of respect from the dictionary. Tell the pupils that today we are going to learn about the importance of respect – what does respect mean to you and what might it mean to others? How does it feel to be disrespected?





Say that the dictionary definition of having respect is to 'have due regard for (someone's feelings, wishes, or rights)'. Ask for more examples of what respect means from the audience e.g. it means being thoughtful and considerate of other people's feelings, behaving in a polite manner etc.

Say that at school, we encourage pupils to be nice and polite, and to say please and thank you, but this simple act is only a part of showing respect. You should also be mindful of respecting people's differences – we are all different in some way, and we all need to understand how to celebrate this diversity in order to truly respect each other.

RESPECT IN ACTION (5 minutes)



Display Slide 7 which outlines our respect in action cycle

Explain that respect comes in three interconnected forms:

1. Respecting Yourself:

- a. Ask: What does it mean to respect yourself?
- b. Discuss actions like acknowledging achievements and avoiding negative self-talk.

2. Respecting Others:

Consider these questions:

- i. "Am I treating others the way I want to be treated?"
- ii. "Can I communicate without causing conflict?"
- iii. "How do my actions impact others?"

3. Being Respected:

Everyone deserves to have their space and dignity respected.



SET THE TONE AND EXPLAIN YOUR ACTIVITY FOR THE WEEK (5 minutes)

Insert the relevant school staff photos and names and Display Slide 8

Remind pupils that they can always speak with school staff to share their concerns. And although they can speak to any staff member they feel comfortable with, the staff displayed on the slide have a particular role relating to pupil wellbeing. Explain ways that bullying can be reported in school.

To end the session, remind the pupils of some of the Anti-Bullying Week activities taking place in school they can get involved in.









LESSON PLAN

DURATION



A range of activities could be delivered as part of several lessons, or total duration **90-120 minutes.** Please check what has been covered if Assembly Plan has already been used.

OBJECTIVES



- Understand and define respect: Pupils will explore and define the concept of respect, including its importance in maintaining positive relationships, how it interlinks with bullying, and how it influences interactions, particularly when disagreements occur.
- Explore strategies for respectful disagreements: Pupils will identify and practice strategies for managing conflicts and disagreements respectfully, emphasising how to avoid bullying behaviours and maintain constructive communication.
- Recognise and respond to disrespect: Pupils will learn how to recognise and address disrespectful behaviour, including how to support others who are being disrespected, and promote a culture of respect in various settings, including online and inperson interactions.

MATERIALS AND PREPARATION

Please carefully review the Getting Ready for Anti-Bullying Week section of this pack and click the links below to download the relevant files. Watch the Secondary School Film before showing it to pupils to ensure it is appropriate for your class. Additionally, check the names and content of scenarios (page 11 & 12) before using, to avoid any discomfort for pupils or staff.



- Anti-Bullying Week 2024: Choose Respect Secondary Lesson PowerPoint slides
- Choose Respect Secondary School Film
- Secondary Handout 1: Choose Respect Poem
- Secondary Handout 2: Reverse the Clock
- Celebrities talking about respect film
- <u>Is it possible to disagree respectfully film</u>





© National Children's Bureau - Registered charity No. 258825. Registered in England and Wales No. 952717. Registered office: 23 Mentmore Terrace, London E8 3PN. A Company Limited by Guarantee.

INTRODUCTION (5 minutes)

Display Slides 1, 2 & 3

Introduce the theme for Anti-Bullying Week and the plan for today. Explain that talking about bullying and respect might be hard, and you are there if they are worried about anything. Explain how they can seek support and report bullying at school.

Display Slide 4

Remind them of your definition of bullying or you can use the <u>Anti-Bullying Alliance's</u> <u>definition.</u>

Establish the ground rules that the class need to follow today to discuss issues about respect and how we should treat each other. For example: listen to all opinions, agree to respectfully disagree, only one person to talk at once in a whole class discussion, no personal comments or naming of anyone in discussions.

Display **Slide 6** – Play the Choose Respect 2024 film



Explain that the poem heard in the film was written by young people and that we will be going back to the poem in sections through the course of these activities.

WHAT HAPPENS IF WE DON'T RESPECT EACH OTHER? IS IT IMPORTANT? (20 minutes)

Display **Slide 7** – With the following message from the poem:



ellpb Obpmb fp Orka bk Bppbk ffk fobkabbbk felrfobflkpefmpkbbmbobk efekbkarm bfkd ab ofbk



Display Slide 8



Show the video of celebrities discussing what respect means to them. Stop after each video to discuss what might be meant, and if they agree.

Ask them what happens to people who are not shown respect, encouraging them to reflect on the impact this can have.

Display **Slide 9** – Show the definition of respect:



Esbarb dod oad opl blkbp dobfkdp fpebplodfdep



Display **Slide 10** – Ask the question:



befkd e fpb dkba



Discuss whether we can live in a world where we only respect those who earn it, or if respect is something that is equally given to all?

Display Slide 11

Ask them to go into pairs, groups, or even individually and consider the question:



e albpobpmb

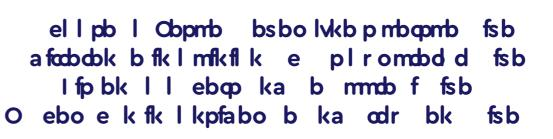
bkl b



Come back together and consider if there are any words or phrases being used regularly in pupils' discussions about respect. You could make your own definition of respect and / or create a word cloud using a free word cloud generator online to display this. You may also want to link these words back to your school values or ethos.

CAN WE ARGUE, DISAGREE OR EVEN DISLIKE EACH OTHER, AND STILL BE RESPECTFUL? (20-30 minutes)

Display **Slide 12** – With the following message from the poem:



Ask what pupils think is meant by this section. Start a conversation about the concept of how we manage conflict, disagreements, and even disliking each other without resorting to bullying.

Show **the video** from our Young ABA group where they discuss if it's possible to disagree and remain respectful



Ask pupils to write their top 5 tips on how to make sure disagreements and differences of opinions are able to be respectful. Give them 10-15 minutes to come up with their list and present it back to the class. As they share their ideas, note down the common themes.

Compare them with our top tips on the next page.







Our choose respect top tips

- 1. Active listening: Make a genuine effort to listen to the other person's perspective without interrupting. This shows respect and allows for a better understanding of their point of view.
- 2. Use "I" statements: Frame your thoughts and feelings using "I" statements (e.g., "I feel..." or "I think...") to avoid sounding accusatory and to take responsibility for your own emotions.
- 3. Stay calm and take breaks: Taking deep breaths or a short break if you feel overwhelmed can help you stay collected. If the conversation becomes too intense or emotional, suggest taking a short break to cool down and revisit the discussion later. This can prevent escalation and allow for more rational dialogue. Clearly define and respect personal boundaries. If a conversation becomes too heated, it's okay to suggest continuing it later or in a different setting.
- 4. Focus on behaviour, not character: Critique specific actions or behaviours rather than attacking the person's character. For example, "I didn't like how you interrupted me" is better than "You're so rude".
- **5. Seek common ground:** Identify areas of agreement or shared goals. This can help to build a bridge between differing opinions and foster a more cooperative atmosphere.
- **6. Agree to disagree:** Recognise that it's okay to have different opinions and that not all disagreements need to be resolved. Sometimes, agreeing to disagree respectfully is the best course of action.
- 7. Don't resort to making things personal: Avoid name-calling, swearing, or derogatory remarks. Respectful language sets a positive tone and helps keep the conversation productive.
- 8. Reflect and learn: After a disagreement, reflect on the experience to understand what you can learn from it. Think about how you can improve your communication and handle conflicts more effectively in the future.

Collectively agree on a list together of your key points and ask if we can try to ensure we stick to this as much as possible.



Display **Slide 13** – Ask the questions:



Fipfmlppfblafpddobka odrbdopmb or felr doplofkdlr fkd



7

Foffmiok e bhkl el lafodob dopmb or vfelrdoplofkd l r fkd



You may want to put them in groups to discuss these questions. You may also want to refer to times in the news, reality tv, or the latest sports event where there have been disagreements or bullying, and how it got to that point. How could we prevent it in the future?

HOW DO WE RESPOND WHEN PEOPLE ARE BEING DISRESPECTFUL? (20-30 minutes)





ell pbl dopmbe bafpdopmbar

Alk leblob mlboar

Don't fight back with words that are hurtful,

Lof mr pfsb vka bka r mobdob or



Ask what is meant by this passage and if it's possible to challenge disrespect with respect?





Distribute **Handout 2:** Reverse the Clock to make sure they have a handout in each group (ideally groups of 2-5), ask them to consider how they would reverse the clock for the three scenarios to prevent disrespect from happening. At what moment did it go wrong in each scenario, and how could someone challenge respectfully? Remind pupils they could use their list of top tips about remaining respectful during disagreements to help them with this activity.

Bring pupils back together and ask them to share their thoughts for each scenario. You can use our suggestions in the boxes below to help guide this feedback discussion.

Scenario 1: Group Project Disagreement

During a group project discussion, Dylan and Taylor are trying to decide on the theme for their presentation. Taylor wants to focus on environmental issues, while Dylan prefers technological advancements. As the discussion progresses, Dylan feels that Taylor is not listening and blurts out, "Your ideas are always stupid, Taylor. Everything has to be your way!"

Reverse the clock



- Active listening: Dylan could have listened to Taylor's complete idea and reasons for choosing environmental issues.
- Use "I" statements: Dylan could have said, "I feel that a technology focus might be more practical because..."
- **Stay calm:** Dylan could have taken a deep breath or suggested a short break if feeling frustrated.
- Focus on behaviour, not character: Dylan could have critiqued the idea by saying, "I think environmental issues might be too broad for our timeframe."
- **Seek common ground:** They could have looked for a way to combine both ideas, like exploring technological advancements in environmental protection.

Scenario 2: Classroom Disagreement

In a classroom debate about school uniform policies, Ava and Ahmad have different views on dress codes. Ava believes they are needed for encouraging people to follow school rules, while Ahmad thinks they limit personal expression. As the debate gets heated, Ahmad interrupts Ava multiple times and finally says, "Your argument makes no sense because you never think things through. You just copy what the teachers say."

Reverse the clock



- **Active listening:** Ahmad could have listened to Ava's complete argument without interruption.
- Use "I" statements: Ahmad could have expressed their view by saying, "I feel that dress codes limit personal expression because..."
- **Stay calm:** If Ahmad felt overwhelmed, they could have taken a deep breath or suggested a pause in the debate.
- Focus on behaviour, not character: Ahmad could have critiqued the argument by saying, "I think dress codes are overly restrictive."
- Agree to disagree: Recognise that it's okay to have different opinions and respect each other's views without resorting to personal attacks.











Scenario 3: Social Media Dispute

On social media, Aliyah posts an opinion about a controversial topic. Jordan strongly disagrees and writes a comment, "You're so ignorant and embarrassing. How can you even think that way? You should just stay off the internet if you're going to spread such rubbish."

Reverse the clock



- Use appropriate language: Jordan could have avoided insults and used respectful language.
- Active listening: Jordan could have tried to understand Aliyah's perspective by asking questions.
- Use "I" statements: Jordan could have commented, "I disagree with your opinion because..."
- **Stay calm:** Jordan could have taken a moment to cool down before responding.
- **Seek common ground:** They could have tried to find any points of agreement or understanding to foster a more respectful dialogue.

Discuss how important it is to go back to our ways to disagree respectfully to try to avoid situations turning disrespectful and even to bullying. Explain how these skills are important not just for your relationships with others in life but also are very useful in your future careers.





STANDING UP FOR PEOPLE WHEN THEY ARE DISRESPECTED (20 minutes)

Display **Slide 20** – With the following message from the poem:

ell pblodopmbe bafpdopmbba Respect is something that is reflected. Obpmbkmdosbk plblkboddbbfkddogbba Obpmbfpvbefpfkbolkkbba

Explain that it is vital that we look out for those that are being disrespected. Remind them that we don't have to agree with people - or even like them - to show them respect, or stand up for their right to be respected.

In groups (or as a whole class if short on time), ask pupils to consider a time that stands out to them of when someone has stood up to resolve the disrespect and/or bullying of others. This could be something they've seen on TV, in films, books, history, politics, or anywhere else.

Pupils could think about someone they admire because of the way they stood up for someone being disrespected, and you could ask for some of these examples to be shared. They may even share their own experiences of standing up for people being disrespected.

CHOOSING RESPECT (10 minutes)

Display **Slide 21** – With the following message from the poem:











Show pupils the 'respect in action' diagram on slide 22 and ask them what they think this means. Allow them to think and discuss.

Make it clear for pupils that this interlinking cycle is so important in our school, other settings, and all our relationships. It **is** possible to have different opinions, backgrounds, and characteristics, and live life together with respect and positivity.



Ask pupils to reflect on what they have learned today about respect, and how it links with bullying.

If you have time, you could consider asking groups to create their own 'Choose Respect' poem.

TO CLOSE (5 minutes)

Display Slide 23

The topic of bullying can be difficult for some pupils to discuss. It's important to remind pupils that they will always find help at their school. Remind them they can always talk to anyone they trust, and any staff member they are comfortable talking to at school, but that the school staff shown on the slides are always ready to listen.

It's always nice to end a serious topic with a positive note. Ask pupils to share what they enjoyed most about the lesson and what positive messages they are taking away from it. Perhaps write down how they will choose respect going forward.







CROSS-CURRICULAR ACTIVITIES

Creating an anti-bullying environment requires a whole-school effort. To maximise the impact of Anti-Bullying Week, involve pupils and adopt a cross-curricular approach. We've provided activity suggestions below to help you integrate the messages of Anti-Bullying Week 2024: 'Choose Respect' into other lessons.

Be sure to incorporate displays around the school and inform parents and carers about how they can participate. Additionally, make sure school clubs, transportation staff, and breaktime supervisors are aware of your Anti-Bullying Week plans.

IT: CREATING A DIGITAL CAMPAIGN AGAINST BULLYING





- 1. Introduction (10 minutes): Discuss the role of digital media in shaping perceptions and the importance of respectful communication online.
- 2. Activity (30 minutes): In groups, pupils will design a digital campaign (e.g., social media posts, a website, or a short video) that promotes respect and raises awareness about the effects of bullying.
- 3. Presentation (15 minutes): Each group will present their campaign to the class.

Pupils will learn how to use digital tools responsibly and creatively to advocate for respect and combat bullying.

CITIZENSHIP, RSHE OR POLITICS





This activity is most suitable for Key Stage 4 and post-16.

Show the class this 15 minute TedTalk YouTube video.





We recommend you watch the video first as it contains some offensive content and may not be suitable for all your pupils. Warn pupils that there is some offensive content. The video shows Megan Phelps-Roper who grew up in the Westboro Baptist Church – an American church that uses hate speech. She left the church after a path of respectful disagreement and debate with a person on Twitter/X.

She talks about the impact of showing respect even in the face of criticism and hostility. Questions for the pupils:

- What do you think of the talk?
- Can you think of other examples in the media where people show empathy and compassion to people who are being offensive?

She talks about four steps to engaging with people you don't agree with respectfully:

- 1. Don't assume bad intent.
- 2. Ask questions.
- 3. Pause: change the subject or walk away and come back to it later.
- 4. Make the argument in a clear way.

SCIENCE: THE IMPACT OF BULLYING ON MENTAL HEALTH



- 1. Introduction (10 minutes): Discuss with pupils the physiological and psychological effects of bullying on individuals.
- 2. Activity (30 minutes): Have pupils research and create a brief report on how bullying affects mental health. Focus on scientific studies and findings.
- **3. Presentation (15 minutes):** Pupils will present their findings in small groups or as a class discussion.

Pupils will understand the biological and psychological impact of bullying, highlighting the importance of respect in maintaining mental health.





DEBATING / RSHE - MODELLING RESPECTFUL DISAGREEMENT



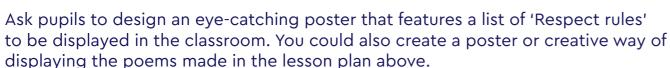
Read out a statement of opinion such as "cats make good pets". Ask the pupils who agree with the statement to move to one side of the room and the pupils who disagree to move to the other side. The pupils who are not sure should stay in the middle of the room. The 'agree' and 'disagree' pupils should then have a short debate to attempt to encourage those in the not sure area or the opposite side to join their side.

Can they respectfully disagree without getting personal? Other statements to use:

- Football is the best sport.
- Children under the age of 15 should not be allowed to decide what time to go to bed.
- Summer is better than winter.







Ask pupils to design a piece of artwork that represents the theme 'Choose Respect'. It could depict a scene with people in it, it could be a still life with objects that represent respect, or an abstract piece that represents respect. Ask pupils to write up a short explanatory paragraph explaining the piece.

HISTORY: HISTORICAL CASES OF BULLYING AND SOCIAL CHANGE



- 1. Introduction (10 minutes): Discuss historical instances of bullying or social exclusion, such as the treatment of certain groups during historical events (e.g., segregation, persecution).
- 2. Activity (30 minutes): Assign pupils to research a historical figure or event related to bullying or exclusion. They should focus on the social impact and how respect, or lack thereof, played a role.
- **3. Presentation (15 minutes):** Pupils will present their findings and discuss how these historical instances have shaped modern views on respect and bullying.

Pupils will see how bullying and disrespect have been addressed historically and recognise the importance of respect in fostering social change.



Ask pupils to re-enact the scenarios from the lesson (page 11 & 12) and reverse the clock in real time in their productions. This could feed into your assemblies.

ENGLISH: ANALYSING LITERATURE ON RESPECT AND BULLYING



- 1. Introduction (10 minutes): Discuss how themes of respect and bullying are portrayed in literature.
- 2. Activity (30 minutes): Provide excerpts from novels, short stories, or poems that address bullying or the importance of respect. Pupils will analyse the text, focusing on characters, themes, and author's message. You can find suggestions for books on our website or allow pupils to bring in their own suggestions.
- **3. Discussion (15 minutes):** Facilitate a discussion on how literature reflects and influences our understanding of respect and bullying.

Pupils will gain insights into how literature explores and addresses themes of respect and bullying, enhancing their empathy and understanding.







OTESFORSCHOOLS

Join in a national conversation about bullying and have your voice heard with VotesforSchools.

This year, VotesforSchools are leading the biggest ever national conversation and vote for children and young people about bullying. The focus will be on dealing with conflict and disagreements with respect. We want to hear what your pupils have to say!

Sign up today for the following free resources:

- Lessons & assemblies for every age group discussing conflict, disagreements & respect
- Access the award-winning VotesforSchools platform that brings oracy to life in your school
- Invitation to a live student webinar, to share your pupils' opinions with the nation.

GET INVOLVED





Twinkl has developed fantastic **FREE resources** for Anti-Bullying Week 2024 and beyond, which are ideal for both in-school and at-home learning.



Jigsaw Education Group have developed fantastic <u>FREE resources</u> for Anti-Bullying Week 2024 to support the theme 'Choose Respect'.

- Join our Virtual Push-Play Workshop with Nik Perring (11-16)
- Whole School Assembly exploring key questions about respect
- Additional Lesson Plans including scenarios for children to explore (ages 11-12)
- Recommended Book List (KS3 and KS4)
- Downloadable Posters (pdf)

These materials are freely available to ALL schools, and enhances and extends the anti-bullying content already built into the current programme for schools already using Jigsaw.









OTHER THINGS YOU CAN DO FOR ANTI-BULLYING WEEK 2024

- 1. Odd Socks Day takes place this year on the Tuesday of Anti-Bullying Week, where we ask schools and organisations to wear odd socks to school to celebrate what makes us all unique.
- Socks Day & So
- Sign up to be a supporter of Anti-Bullying Week online where you can download a certificate for your school to display.



Display the <u>Anti-Bullying Week Poster</u> up around school.



You can purchase a range of amazing <u>Anti-Bullying Week</u> merchandise including wristbands and stickers from our online shop.



You can share our <u>Anti-Bullying Week Pack for parents and carers</u> among parents and carers in your school.



We have <u>free CPD anti-bullying online training</u> available for all school staff on our website. It covers a range of topics including bullying and the law, what is bullying, cyberbullying, and many others. 1,000s have accessed it so do not delay – complete today!



Anti-Bullying Week is not government funded so we need to raise funds to run it each year. If you are able to <u>fundraise for us or any of our member charities</u> during Anti-Bullying Week we are immensely grateful. You could do a sponsored race or hold a non-uniform day or a bake sale. You can find more ways to fundraise for us in Anti-Bullying Week <u>here.</u>



Review your anti-bullying policy as a school. We have some handy tips to help with developing your anti-bullying policy. Anti-Bullying Week is a great opportunity to review you policy as a school.



Please share your activity with us on social media. Use the hashtag #AntiBullyingWeek and #ChooseRespect. We love to see what you're doing. Share with us your videos, artwork, and messages.









#ANTIBULLYINGWEEK





ABOUT THE ANTI-BULLYING ALLIANCE

Anti-Bullying Week is coordinated by the Anti-Bullying Alliance (ABA) in England, Wales, and Northern Ireland. We are a unique coalition of



organisations and individuals, working together to achieve our vision to: stop bullying and create safer environments in which children and young people can live, grow, play, and learn. We welcome membership from any organisation or individual that supports this vision and support a free network of thousands of schools and colleges

The ABA has three main areas of work:

- 1 Supporting learning and sharing best practice through membership
- 2 Raising awareness of bullying through Anti-Bullying Week and other coordinated, shared campaigns
- 3 Delivering programme work at a national and local level to help stop bullying and bring lasting change to children's lives

ABA is based at leading children's charity the National Children's Bureau.

We'd like to extend a massive 'thank you' to the following:

- All the young people involved in developing the theme this year and the school films. Particularly those young people from the 'Young Anti-Bullying Alliance' and Filton Avenue Primary School.
- Unique Voice for their work on the Official Primary School Video.

© Copyright Anti-Bullying Alliance 2024



Please share your 'Choose Respect' activity with us online!









AntiBullyingAlliance





Anti-BullyingAlliance @AntiBullyingAlliance



© National Children's Bureau - Registered charity No. 258825. Registered in England and Wales No. 952717. Registered office: 23 Mentmore Terrace, London E8 3PN. A Company Limited by Guarantee.

| Part of the family **NATIONAL CHILDREN'S BUREAU**



